

**TRIMLESS** 

| A35212      | -     | -        | - | -        | -       | -         |
|-------------|-------|----------|---|----------|---------|-----------|
| base number | Color | Finishes |   | Finishes | Ceiling | Reflector |

- 1.To build a product code in our configurator select the specify button on the base model # product page
- 2. To build a manual product code on this datasheet choose from the options listed below in blue font and add the suffix to the base model #

#### **GENERAL**

| Series: Bioniq                              |  |
|---|--|
| Subseries: Bioniq Square Adjustable Comfort |  |
| Brand: Prolicht                             |  |
| Division: Architectural                     |  |
| Mounting Type: Trimless                     |  |
| Mounting Location: Ceiling                  |  |
| Subcategory: Downlight                      |  |

| Mounting Location: Ceiling                      |
|---|
| Subcategory: Downlight                          |
| PHYSICAL  |
| Shape: Square                                   |
| Length (mm): 106                                |
| Length (in): 4 <sup>3</sup> / <sub>16</sub>     |
| Width (mm): 106                                 |
| Width (in): 4 <sup>3</sup> / <sub>16</sub>      |
| Height (mm): 134                                |
| Height (in): 5 1/4                              |
| Ceiling Thickness (mm): 10 / 12.5 / 15 / 25     |
| Ceiling Thickness (in): 3/8 or 1/2 or 9/16 or 1 |
| Min. Recessing Depth (mm): 150                  |
| Min. Recessing Depth (in): 5 1/8                |
| Light Distribution: Adjustable / Downlight      |
| Weight (kg): 0.655                              |

 $\label{local-condition} Fixture Finish: SSR/BKV/CWI/CRY/HAB/LAG/UFT/ITA/RUA/RUR/MIC/FTG/MYG/TWT/LOD/PUS/FRO/FUP/KIA/POP/BLS/SPG/MEY/GOH/GUM/CHC/COM/ABZ/JAG/OBR/MOS/ROR$ 

Fixture Material: Aluminum Die Cast

Cut-out Measurements: 120mm / 4 3/4" x 120mm / 4 3/4"
Upon Request: Unique Ceiling Thickness

**ELECTRICAL** 

Weight (lbs): 1.44

Lamp Type: LED (Zhaga Standard)

Input Wattage (W): 15.5

Total Output Wattage (W): 14.5

Dimming: Tri-Mode (Non-Dimming and Phase Dimming (120Vac only) and 0-10V Dimming)

Driver Included: No

Driver Location: Recessed Housing

Driver Type: Constant Current - Universal

Driver Class: Class 2

Housing: See components

Input Voltage (V): 120 - 277

Constant Current (MA): 500

LED

Number of LEDs: 1

Color Temperature (°K): 2700 / 3000 / 3500 / 4000

Max. Delivered Lumen (lm): 940 / 980 / 1029 / 1050

Nominal Lumen (lm): 1386 / 1438 / 1511 / 1542

CRI: >90 CRI

Efficiency (%): 87.9 / 88.4 / 87.9

Lamp Life (hrs): 50000

Upon Request: RGB-W Tunable White Special Color Temperature Special LED

### OPTICAL

Reflector°: 20 / 40 / 60

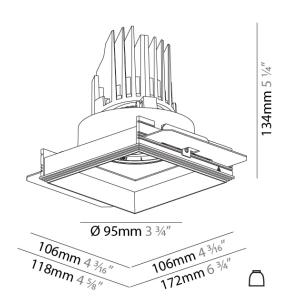
Adjustability: Rotational 355°; Tilt 30°

Upon Request: Special Beam Angles



TYPE SPECIFIER

QUANTITY DATE







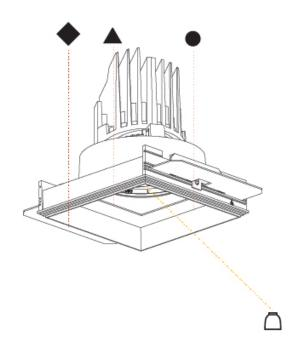
Page 1/14



**TRIMLESS** 

A35212-

| ROJECT   |  |
|----------|--|
| YPE      |  |
| PECIFIER |  |
| UANTITY  |  |
| ATE      |  |
|          |  |







**TRIMLESS** 

| A35215      | -              | -     | -        | -                      | -                    | -       |
|-------------|----------------|-------|----------|------------------------|----------------------|---------|
| base number | LED<br>Dimming | Color | Finishes | Finishes<br>(Triangle) | Finishes<br>(Circle) | Ceiling |

- 1.To build a product code in our configurator select the specify button on the base model # product page
- 2. To build a manual product code on this datasheet choose from the options listed below in blue font and add the suffix to the base model #

#### **GENERAL**

| Series: Bioniq                              |
|---|
| Subseries: Bioniq Square Adjustable Comfort |
| Brand: Prolicht                             |
| Division: Architectural                     |
| Mounting Type: Trimless                     |
| Mounting Location: Ceiling                  |
| Subsets as a Pounlight                      |

| Subcategory: Downlight                          |
|---|
| PHYSICAL  |
| Shape: Square                                   |
| Length (mm): 106                                |
| Length (in): 4 <sup>3</sup> / <sub>16</sub>     |
| Width (mm): 106                                 |
| Width (in): 4 <sup>3</sup> / <sub>16</sub>      |
| Height (mm): 134                                |
| Height (in): 5 1/4                              |
| Ceiling Thickness (mm): 10 / 12.5 / 15 / 25     |
| Ceiling Thickness (in): 3/8 or 1/2 or 9/16 or 1 |
|   |

Min. Recessing Depth (mm): 150 Min. Recessing Depth (in):  $5\frac{7}{8}$ 

Light Distribution: Adjustable / Downlight

Weight (kg): 0.655

Weight (lbs): 1.44

Fixture Finish: SSR / BKV / CWI / CRY / HAB / LAG / UFT / ITA / RUA / RUR / MIC / FTG / MYG / TWT / LOD / PUS / FRO / FUP / KIA / POP / BLS / SPG / MEY / GOH / GUM / CHC / COM / ABZ / JAG / OBR / MOS / ROR

Fixture Material: Aluminum Die Cast

Cut-out Measurements: 120mm / 4 3/4" x 120mm / 4 3/4" Upon Request: Unique Ceiling Thickness

#### **ELECTRICAL**

Lamp Type: LED (Zhaga Standard)

Input Wattage (W): 13.2 / 16.5

Total Output Wattage (W): 12.1 / 14.7

Dimming: Tri-Mode (Non-Dimming and Phase Dimming (120Vac only) and 0-10V Dimming)

Driver Included: No

Driver Location: Recessed Housing

Driver Type: Constant Current - Universal

Driver Class: Class 2

Housing: See components

Input Voltage (V): 120 - 277

Constant Current (MA): 350

#### LED

#### Number of LEDs: 1

Color Temperature (°K): 2700 / 3000 / 3500 / 4000

Max. Delivered Lumen (lm): 850 / 950 / 1019 / 1040

Nominal Lumen (lm): 960 / 1070 / 1156 / 1180

CRI: >90 CRI

Efficiency (%): 88.5

Lamp Life (hrs): 50000

Upon Request: RGB-W Tunable White Special Color Temperature Special LED

### OPTICAL

Reflector°: 10

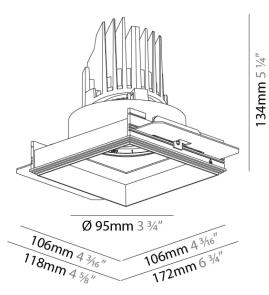
Adjustability: Rotational 355°; Tilt 30°

Upon Request: Special Beam Angles



**PROJECT** TYPE SPECIFIER

QUANTITY DATE







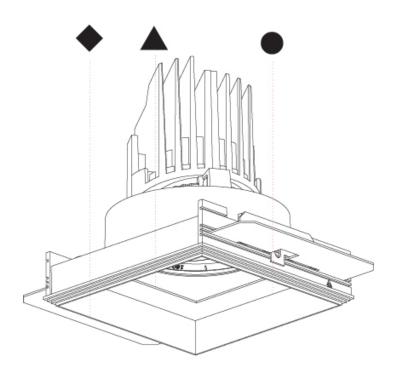
Page 3/14



**TRIMLESS** 

A35215-

| PROJECT   |  |
|-----------|--|
| TYPE      |  |
| SPECIFIER |  |
| QUANTITY  |  |
| DATE      |  |







### **BIONIQ SQUARE DEEP TRIMLESS**

| A35218      |         |             |           |            |          |           |           |
|-------------|---------|-------------|-----------|------------|----------|-----------|-----------|
| base number | LED     | Color       | Finishes  | Finishes   | Finishes | Ceiling   | Reflector |
|             | Dimming | Temperature | (Diamond) | (Triangle) | (Circle) | Thickness | Options   |

| PROJECT   |  |
|-----------|--|
| TYPE      |  |
| SPECIFIER |  |
| QUANTITY  |  |
| DATE      |  |

| 1.To build a product code in our configurator select the specify button on |  |
|--|--|
| the base model # product page  |  |

2. To build a manual product code on this datasheet choose from the options listed below in blue font and add the suffix to the base model #

| GENERAL                       |
|-------------------------------|
| Series: Bioniq                |
| Subseries: Bioniq Square Deep |
| Brand: Prolicht               |
| Division: Architectural       |
| Mounting Type: Trimless       |
| Mounting Location: Ceiling    |
| Subcategory: Downlight        |
|                               |

| Mounting Location: Ceiling                      |
|---|
| Subcategory: Downlight                          |
| PHYSICAL  |
| Shape: Square                                   |
| Diameter (mm): 95                               |
| Diameter (in): 3 $\frac{3}{4}$                  |
| Length (mm): 106                                |
| Length (in): 4 <sup>3</sup> / <sub>16</sub>     |
| Width (mm): 106                                 |
| Width (in): 4 <sup>3</sup> / <sub>16</sub>      |
| Depth (mm): 150                                 |
| Depth (in): $5\frac{7}{8}$                      |
| Ceiling Thickness (mm): 10 / 12.5 / 15 / 25     |
| Ceiling Thickness (in): 3/8 or 1/2 or 9/16 or 1 |
| Min. Recessing Depth (mm): 170                  |
| Min. Recessing Depth (in): 6 11/16              |
| Light Distribution: Downlight                   |
| Weight (kg): 0.705                              |

Weight (lbs): 1.55 Fixture Finish: SSR / BKV / CWI / CRY / HAB / LAG / UFT / ITA / RUA / RUR / MIC / FTG / MYG / TWT / LOD / PUS / FRO / FUP / KIA / POP / BLS / SPG /

MEY / GOH / GUM / CHC / COM / ABZ / JAG / OBR / MOS / ROR Fixture Material: Aluminum Die Cast

Cut-out Measurements: 120mm / 4 3/4" x 120mm / 4 3/4"

Upon Request: Unique Ceiling Thickness

#### **ELECTRICAL**

Lamp Type: LED (Zhaga Standard) Input Wattage (W): 15.5 Total Output Wattage (W): 14.5

Dimming: Tri-Mode (Non-Dimming and Phase Dimming (120Vac only) and 0-10V Dimming)

Driver Included: No

**Driver Location: Recessed Housing** 

Driver Type: Constant Current - Universal

Driver Class: Class 2

Housing: See components Input Voltage (V): 120 - 277

Constant Current (MA): 500

LED

Number of LEDs: 1

Color Temperature (°K): 2700 / 3000 / 3500 / 4000

Max. Delivered Lumen (lm): 940 / 980 / 1029 / 1050

Nominal Lumen (lm): 1386 / 1438 / 1511 / 1542

CRI: >90 CRI

Efficiency (%): 87.9 / 88.4 / 87.9

Lamp Life (hrs): 50000

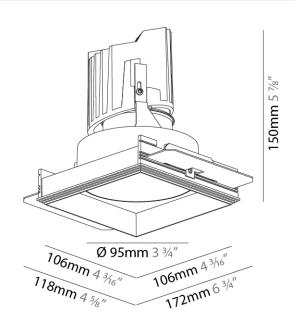
Upon Request: RGB-W Tunable White Special Color Temperature Special LED

OPTICAL

Reflector°: 20 / 40 / 60

Upon Request: Special Beam Angles









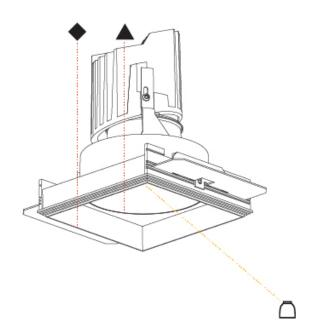
Page 5/14



# **BIONIQ SQUARE DEEP TRIMLESS**

A35218-

| PROJECT   |   |
|-----------|---|
| ГҮРЕ      | _ |
| SPECIFIER | _ |
| QUANTITY  | _ |
| DATE      | _ |







## **BIONIQ SQUARE DEEP COMFORT TRIMLESS**

| A35221      |         |             | -         | -          | -        | -         | -         |
|-------------|---------|-------------|-----------|------------|----------|-----------|-----------|
| base number | LED     | Color       | Finishes  | Finishes   | Finishes | Ceiling   | Reflector |
|             | Dimming | Temperature | (Diamond) | (Triangle) | (Circle) | Thickness | Options   |

**PROJECT** TYPE SPECIFIER QUANTITY DATE

| 1.To build a product code in o | ur configuratoi | select the sp | ecify button or |
|--------------------------------|-----------------|---------------|-----------------|
| the base model # product pag   | е               |               |                 |

2. To build a manual product code on this datasheet choose from the options listed below in blue font and add the suffix to the base model #

| Series: Bioniq                        |  |
|---------------------------------------|--|
| Subseries: Bioniq Square Deep Comfort |  |
| Brand: Prolicht                       |  |
| Division: Architectural               |  |
| Mounting Type: Trimless               |  |
| Mounting Location: Ceiling            |  |
| Subcategory: Downlight                |  |

#### DHACICVI

Fixture Finish: SSR / BKV / CWI / CRY / HAB / LAG / UFT / ITA / RUA / RUR / MIC / FTG / MYG / TWT / LOD / PUS / FRO / FUP / KIA / POP / BLS / SPG /

MEY / GOH / GUM / CHC / COM / ABZ / JAG / OBR / MOS / ROR Fixture Material: Aluminum Die Cast

Cut-out Measurements: 120mm / 4 3/4" x 120mm / 4 3/4"

Upon Request: Unique Ceiling Thickness

#### **ELECTRICAL**

Lamp Type: LED (Zhaga Standard)

Input Wattage (W): 15.5

Total Output Wattage (W): 14.5

Dimming: Tri-Mode (Non-Dimming and Phase Dimming (120Vac only) and 0-10V Dimming)

Driver Included: No

Driver Location: Recessed Housing

Driver Type: Constant Current - Universal

Driver Class: Class 2

Housing: See components

Input Voltage (V): 120 - 277

Constant Current (MA): 500

#### LED

#### Number of LEDs: 1

Color Temperature (°K): 2700 / 3000 / 3500 / 4000 Max. Delivered Lumen (lm): 940 / 980 / 1029 / 1050

Nominal Lumen (lm): 1386 / 1438 / 1511 / 1542

CRI: >90 CRI

Efficiency (%): 87.9 / 88.4 / 87.9

Lamp Life (hrs): 50000

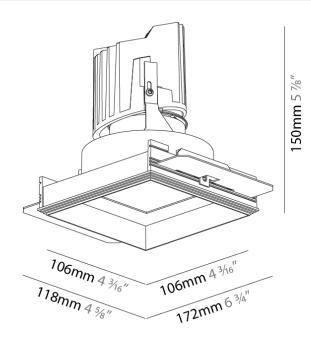
Upon Request: RGB-W Tunable White Special Color Temperature Special LED

#### OPTICAL

Reflector°: 20 / 40 / 60

Upon Request: Special Beam Angles

















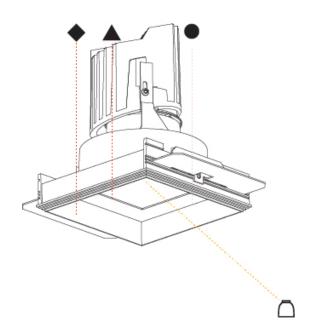
Page 7/14



## **BIONIQ SQUARE DEEP COMFORT TRIMLESS**

A35221-

| ТҮРЕ      |
|-----------|
|           |
| SPECIFIER |
| QUANTITY  |
| DATE      |







| A37884      | -   |       | -                     | -        | -       |
|-------------|-----|-------|-----------------------|----------|---------|
| base number | LED | Color | Finishes<br>(Diamond) | Finishes | Ceiling |

- 1.To build a product code in our configurator select the specify button on the base model # product page
- 2. To build a manual product code on this datasheet choose from the options listed below in blue font and add the suffix to the base model #

| GENERAL                             |
|-------------------------------------|
| Series: Bioniq                      |
| Subseries: Bioniq Square Adjustable |
| Brand: Prolicht                     |
| Division: Architectural             |
| Mounting Type: Trimless             |
| Mounting Location: Ceiling          |
| Subcategory: Downlight              |
| DHYSICAI                            |

| mountaing Type: Trimiteds                       |
|---|
| Mounting Location: Ceiling                      |
| Subcategory: Downlight                          |
| PHYSICAL  |
| Shape: Square                                   |
| Diameter (mm): 95                               |
| Diameter (in): 3 <sup>3</sup> / <sub>4</sub>    |
| Length (mm): 106                                |
| Length (in): 4 <sup>3</sup> / <sub>16</sub>     |
| Width (mm): 106                                 |
| Width (in): 4 <sup>3</sup> / <sub>16</sub>      |
| Height (mm): 134                                |
| Height (in): 5 ½                                |
| Ceiling Thickness (mm): 10 / 12.5 / 15 / 25     |
| Ceiling Thickness (in): 3/8 or 1/2 or 9/16 or 1 |
| Min. Recessing Depth (mm): 150                  |
| Min. Recessing Depth (in): 5 1/8                |
| Light Distribution: Adjustable / Downlight      |
| Weight (kg): 0.657                              |
| Weight (lbs): 1.45                              |
|   |

Fixture Finish: SSR / BKV / CWI / CRY / HAB / LAG / UFT / ITA / RUA / RUR / MIC/FTG/MYG/TWT/LOD/PUS/FRO/FUP/KIA/POP/BLS/SPG/ MEY/GOH/GUM/CHC/COM/ABZ/JAG/OBR/MOS/ROR

Fixture Material: Aluminum Die Cast Cut-out Measurements: 120mm / 4 3/4" x 120mm / 4 3/4"

Upon Request: Unique Ceiling Thickness

#### **ELECTRICAL**

| Lamp Type: LED (Zhaga Standard)                                |
|--|
| Input Wattage (W): 13.2 (2700K) / 16.5                         |
| Total Output Wattage (W): 12 (2700K) / 15                      |
| Dimming: Tri-Mode (Non-Dimming and Phase Dimming (120Vac only) |

and 0-10V Dimming)

Driver Included: No

**Driver Location: Recessed Housing** 

Driver Type: Constant Current - Universal

Driver Class: Class 2

Housing: See components

Input Voltage (V): 120 - 277

Constant Current (MA): 350

#### LED

Number of LEDs: 1

Color Temperature (°K): 2700 / 3000 / 3500 / 4000

Max. Delivered Lumen (lm): 850 / 950 / 1019 / 1040

Nominal Lumen (lm): 960 / 1070 / 1156 / 1180

CRI: >90 CRI

Efficiency (%): 88.5

Lamp Life (hrs): 50000

Upon Request: RGB-W Tunable White Special Color Temperature

Special LED

OPTICAL

Reflector°: 10

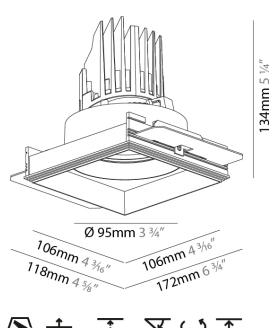
Adjustability: Rotational 355°; Tilt 30°

Upon Request: Special Beam Angles

**สิลราก ดิราลทยาว เลลราชาสาร** -3382, F 416-247-9319, www.zaneen.com

**PROJECT** TYPE SPECIFIER QUANTITY DATE







120 x 120mm 150mm 10 | 12 1/2 | 15 | 25mm 30°

Page 9/14



A37884-

| PROJECT   |  |  |
|-----------|--|--|
| TYPE      |  |  |
| SPECIFIER |  |  |
| QUANTITY  |  |  |
| DATE      |  |  |
|           |  |  |







| <b>Δ3</b> . | 72  | ۹7  | 7_ |
|-------------|-----|-----|----|
| MJ.         | . 0 | o i | -  |

| base number | LED     | Color       | Finishes  | Finishes   | Ceiling   | Reflecto |
|-------------|---------|-------------|-----------|------------|-----------|----------|
|             | Dimming | Temperature | (Diamond) | (Triangle) | Thickness | Options  |

| PROJECT   |
|-----------|
| ТҮРЕ      |
| SPECIFIER |
| QUANTITY  |
| DATE      |

| <ol> <li>To build a product code in our configurator select the spe</li> </ol> | ecify b | utton | on |
|--|---------|-------|----|
| the base model # product page  |         |       |    |

2. To build a manual product code on this datasheet choose from the options listed below in blue font and add the suffix to the base model #

| GENERAL                             |
|-------------------------------------|
| Series: Bioniq                      |
| Subseries: Bioniq Square Adjustable |
| Brand: Prolicht                     |
| Division: Architectural             |
| Mounting Type: Trimless             |
| Mounting Location: Ceiling          |
| Subcategory: Downlight              |
|                                     |

| euscategory, sommigne                           |
|---|
| PHYSICAL  |
| Shape: Square                                   |
| Diameter (mm): 95                               |
| Diameter (in): 3 <sup>3</sup> / <sub>4</sub>    |
| Length (mm): 106                                |
| Length (in): $4\frac{3}{16}$                    |
| Width (mm): 106                                 |
| Width (in): 4 <sup>3</sup> / <sub>16</sub>      |
| Height (mm): 134                                |
| Height (in): 5 1/4                              |
| Ceiling Thickness (mm): 10 / 12.5 / 15 / 25     |
| Ceiling Thickness (in): 3/8 or 1/2 or 9/16 or 1 |
| Min. Recessing Depth (mm): 150                  |
| Min. Recessing Depth (in): 5 1/8                |
|   |

Light Distribution: Adjustable / Downlight

Weight (kg): 0.655

Weight (lbs): 1.44 Fixture Finish: SSR / BKV / CWI / CRY / HAB / LAG / UFT / ITA / RUA / RUR / MIC/FTG/MYG/TWT/LOD/PUS/FRO/FUP/KIA/POP/BLS/SPG/ MEY/GOH/GUM/CHC/COM/ABZ/JAG/OBR/MOS/ROR

Fixture Material: Aluminum Die Cast Cut-out Measurements: 120mm / 4 3/4" x 120mm / 4 3/4"

Upon Request: Unique Ceiling Thickness

Lamp Type: LED (Zhaga Standard) Input Wattage (W): 16.5 Total Output Wattage (W): 14.5

Dimming: Tri-Mode (Non-Dimming and Phase Dimming (120Vac only) and 0-10V Dimming)

Driver Included: No

**Driver Location: Recessed Housing** 

Driver Type: Constant Current - Universal

Driver Class: Class 2

Housing: See components

Input Voltage (V): 120 - 277

Constant Current (MA): 500

### LED

Number of LEDs: 1

Color Temperature (°K): 2700 / 3000 / 3500 / 4000

Max. Delivered Lumen (lm): 940 / 980 / 1029 / 1050

Nominal Lumen (lm): 1386 / 1438 / 1511 / 1542

CRI: >90 CRI

Efficiency (%): 87.9 / 88.4 / 87.9

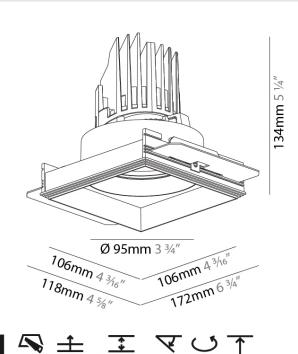
Lamp Life (hrs): 50000

Upon Request: RGB-W Tunable White Special Color Temperature Special LED

OPTICAL Reflector°: 20 / 40 / 60

Adjustability: Rotational 355°; Tilt 30°

Upon Request: Special Beam Angles





120 x 120mm 150mm 10 | 12 1/2 | 15 | 25mm 30°

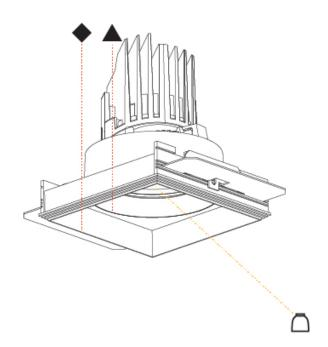


Page 11/14



A37887-

| PROJECT   |  |
|-----------|--|
| ТҮРЕ      |  |
| SPECIFIER |  |
| QUANTITY  |  |
| DATE      |  |







### **BIONIQ**

| PROJECT   |  |  |  |
|-----------|--|--|--|
| TYPE      |  |  |  |
| SPECIFIER |  |  |  |
| QUANTITY  |  |  |  |
| DATE      |  |  |  |

#### **Fixture Finish**



Digital: Not all screens are calibrated the same, and therefore, colors will appear differently betwee Physical: When texture is involved, there will be variations in color, character and tone within a pro



and between product families.



## **BIONIQ**

### **LEGEND**

| T T           | Var tr   |            | a × n  |                 | special LED (upon request) PGP_PGPW_tunable  |
|---------------|--|------------|--|-----------------|--|
| <u></u>       | floor-mounted  | Á          | pivotable  | ⊛               | special LED (upon request) RGB, RGBW, tunable,<br>gold+, meat+, art+, fashion+                 |
| 7             | wall and ceiling: recessed and surface mounted               | S          | rotating   | 0               | warm dim / natural dimming LED   |
| $\uparrow$    | ceiling-mounted and wall-mounted                             | Œ          | illuminate tilted  | 0               | rechargeable battery powered   |
| $\rightarrow$ | wall-mounted   | T          | color of suspension cable                                    | THESE           | fixture with natural vivid LED (upon request)  |
| Y             | omni-directional light distribution                          | <b>←</b> … | length of suspension cable                                   | CRI             | color rendering index  |
|               | direct light distribution                                    |            | reflector degree selection                                   | (K)             | color temperature  |
|               | direct/indirect light distribution                           | s s        | super spot   | LM              | lumen (luminous flux)  |
| Y             | indirect light distribution                                  | *          | lens   | ₩)              | efficacy (lumens per watt)   |
|               | asymmetric light distribution                                | 8          | lens pack  | UGR             | Unified Glare Rating (UGR) range from 5-40   |
|               | aura light distribution                                      | 0          | shine ring   | *               | marine grade (AISI 316 stainless steel)  |
| R             | round wall or ceiling cut-out                                | 0          | integrated shine ring with diffuser                          | 3               | walk on  |
| Z)            | square wall or ceiling cut-out                               |            | free individual colors 01-29                                 | <b>②</b>        | drive on   |
| 4             | the supplied jig specifies the cutout dimensions             | Ċ          | individual colors: 00 (free of charge), 01-25 (extra charge) | DSC             | Dark Sky Compliance  |
| <b>□</b> +,+  | minimum distance (meters) lamp - object                      | <b>•</b>   | luminaire part to be colored (F1)                            | Ġ               | Americans with Disabilities Act (less than 4" off the wall located between 27"-84" from floor) |
| $\hat{\perp}$ | recessed depth   |            | luminaire part to be colored (F2)                            |                 | lamp protected against explosion   |
| 1             | ceiling thickness in mm                                      |            | luminaire part to be colored (F3)                            |                 | blown glass using traditional methods by master glass blower                                   |
| 1             | ceiling thickness selection                                  |            | luminaire part to be colored (F4)                            | <b>(</b> )      | acoustic material  |
|               | dimmable DP (phase), DV (0-10V), DD (dali), DS (step-dim)    | •          | luminaire part to be colored (F5)                            |                 | protection class I, protection insulation  |
| <u>جه</u>     | included or excluded LED driver/transformer/<br>control gear | •          | color of 3-circuit adaptor                                   |                 | protection class II, protection insulation   |
| 8             | separately switchable  | $\odot$    | indirect diffuser  | . <b>(II</b> )  | ETL Certified to UL and CSA Standards  |
| <b>9</b>      | sensor   | O          | direct diffuser  | ւ <b>Մ</b> ) ու | UL Certified to UL and CSA Standards   |
|               | remote control   | 1          | ball-proof (upon request)                                    | <b>(1)</b>      | CSA Certified to UL and CSA Standards  |
| 9             | available upon request                                       | O          | accessory  | <b>Z</b>        | Certified for North American Standards   |

### **IP RATING**

| IP20 | protected against ingress of solid bodies greater than 12.5mm (finger)  |
|------|---|
| IP33 | protected against ingress of solid bodies greater than 2.5mm<br>protected against sprays of water up to 60 degrees from the vertical (rain)   |
| IP40 | protected against ingress of solid bodies greater than 1mm (wire) no protection against the ingress of moisture                               |
| IP43 | protected against ingress of solid bodies greater than 1mm (wire) protected against sprays of water up to 60 degrees from the vertical (rain) |
| IP44 | protected against ingress of solid bodies greater than 1mm (wire) protected against water splashed from all directions                        |
| IP54 | protected against limited ingress of dust (wet rooms/covered outdoor areas) protected against water splashed from all directions              |
| IP65 | protected against ingress of dust protected against jets of water   |
| IP66 | protected against ingress of dust<br>protected against powerful jets of water or heavy seas   |
| IP67 | protected against ingress of dust protected against immersion of water between 15cm - 1m for 30 minutes                                       |
| IP68 | protected against ingress of dust protected against immersion of water under pressure for long periods  |

### **IK RATING**

above the surface)

| IK02 | above the surface)  |
|------|---|
| IK03 | protected against 0.35 joules impact (equivalent to 0.25kg mass dropped from 140mm above the surface) |
| IK04 | protected against 0.5 joules impact (equivalent to 0.25kg mass dropped from 200mm above the surface)  |
| IK05 | protected against 0.7 joules impact (equivalent to 0.25kg mass dropped from 280mm above the surface)  |
| IKO6 | protected against 1 joules impact (equivalent to 0.25kg mass dropped from 400mm above the surface)    |
| IK07 | protected against 2 joules impact (equivalent to 0.5kg mass dropped from 400mm above the surface) $$  |
| IK08 | protected against 5 joules impact (equivalent to 1.7kg mass dropped from 300mm above the surface)     |
| IK09 | protected against 10 joules impact (equivalent to 5.0kg mass dropped from 200mm above the surface)    |

protected against 20 joules impact (equivalent to 5.0kg mass dropped from 400mm above the surface)

protected against 0.14 joules impact (equivalent to 0.25kg mass dropped from 56mm

protected against 0.2 joules impact (equivalent to 0.25kg mass dropped from 80mm